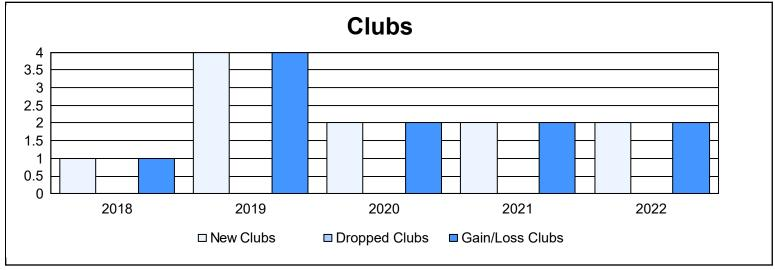
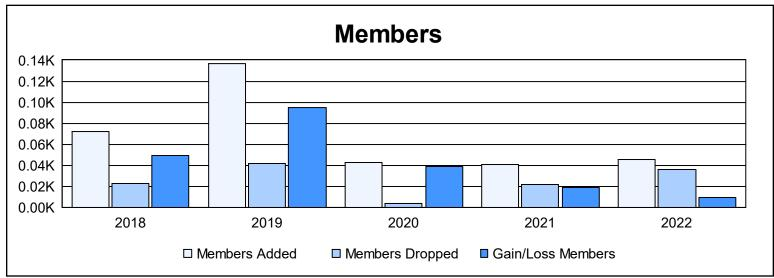
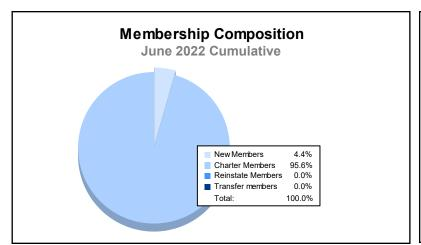
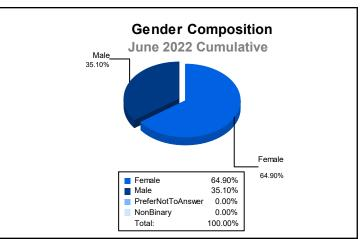
District 134 As of June 2022 Cumulative

Year	New Clubs	Dropped Clubs	Gain/ Loss Clubs	New Members	Charter Members	Reinstate Members	Transfer Members	Total Member Added	Total Members Dropped	Gain/ Loss Members
2017-2018	1	0	1	48	24	0	0	72	23	49
2018-2019	4	0	4	45	91	1	0	137	42	95
2019-2020	2	0	2	1	42	0	0	43	4	39
2020-2021	2	0	2	0	41	0	0	41	22	19
2021-2022	2	0	2	2	43	0	0	45	36	9
Average	2	0	2	19	48	0	0	68	25	42









MBR0065 Page 2 of 2 3/8/2023 9:28:38AM